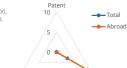
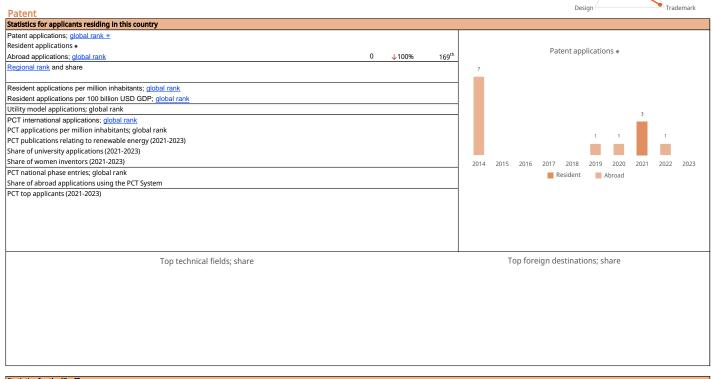
Djibouti



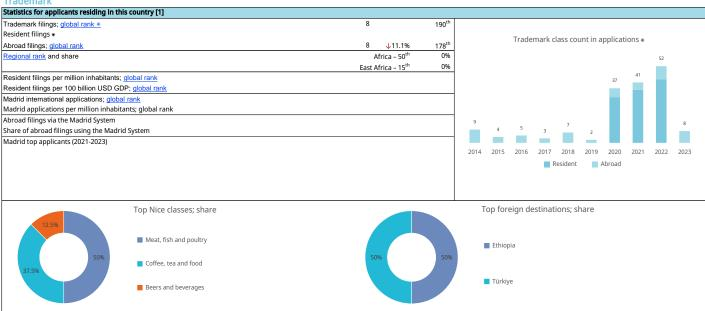


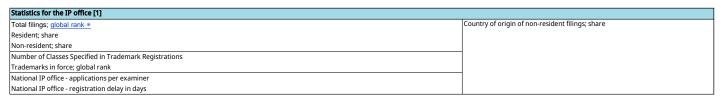
WIPO IP Statistics Data Center



tatistics for the IP office	
Total applications; global rank *	Country of origin of non-resident applications; share
Resident; share	
Non-resident; share	
Patent Grants	
Patents in force; global rank	
National IP office - applications per examiner	
National IP office - grant delay in months	

Trademark





Industrial design Statistics for applicants residing in this country [2]

Designs in applications; global rank *

Resident filings *

Abroad filings; global rank Regional rank and share

Resident filings per million inhabitants; global rank

Resident filings per 100 billion USD GDP; global rank

Hague international filings; global rank Abroad filings via the Hague System

Share of abroad filings using the Hague System

Hague top applicants (2021-2023)

Design count in applications * 2014 2015 2016 2017 2018 2019 2020 2021 2022 2023 Resident Abroad

135th

Top Locarno classes; share

Top foreign destinations; share

tatistics for the IP office [2]		
Total filings; global rank *	Country of origin of non-resident filings; share	
Resident; share		
Non-resident; share		
Number of Designs in Industrial Design Registrations		
Industrial designs in force; global rank		
National IP office - applications per examiner		
National IP office - registration delay in days		

Geographical indications

and graphine in the control of the c		
Geographical indications in force by product category	Geographical indications in force by legal means	

Plant variety

Plant variety applications filed by applicants residing in this country	Plant variety in force
Resident	National
Abroad	
Regional	

(1) For trademarks, filings refer to the number of classes specified in applications.

- $\ensuremath{\text{(2)}}\xspace For industrial designs, filings \ensuremath{\textit{refer}}\xspace to number of designs contained in applications.$
- (3) Statistics are produced regardless of whether the home office of the applicants supplied statistics or not. An asterisk symbol indicates that the home IP office did not supply statistics.
- (4) Statistics relating to "technical fields" are extracted from the Patstat database and are based on the publication date.
- (5) The indicator "resident applications per million population" is available for countries with a polulation greater than one million. The "indicator per GDP" is available for countries whose total GDP exceeds 10 billion US Dollar.
- (7) Both national and regional data are used to establish the list of countries relating to non-resident filings.

Source: WIPO statistics database; last updated: 4/2025